

Lifters Further options I

Further lifters will be manufactured individually according to your request and requirement.


Power: Optional pneumatic or electric. Some lifters also hydraulically or battery operated.

Item no. 147549 lifter for tilting


LIFTERS



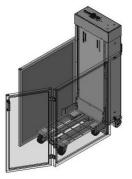
Item no. 135058 lifter with tilting unit



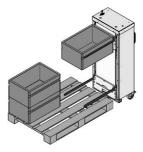
Item no. 135561 for driving through



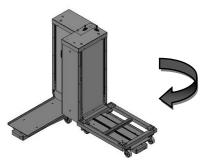
Item no. 139320 for tilting



Item no. 140656 with housing – safety door



Item no. 130730 for shifting KLT



Item no. 201866 can be rotated up to 360°

Other models / dimensions / loads as well as control elements on request.

The appearance of the device may deviate from the plotted models.

Release 03/2016

www.bloksma.de

info@bloksma.de

Tel.: +49 7181 98556-0




Lifters Further options II

Further lifters will be manufactured individually according to your request and requirement.

Power: Optional pneumatic or electric. Some lifters also hydraulically or battery operated.

Item no. 145630 lifter for driving through

LIFTERS




Item no. 200769 lifter – can be passed from both sides



Item no. 135963 lifter with work cycle line



Item no. 147590 lifter for high boxes



Item no. 200799 deposit to a platform



Item no. 145547 for tilting containers

Other models / dimensions / loads as well as control elements on request.

The appearance of the device may deviate from the plotted models

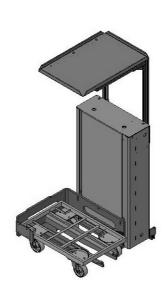
Release 03/2016

www.bloksma.de ir

info@bloksma.de



Lifter Accessories

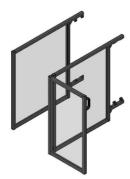


with KLT storage



LIFTERS

with protective housing



with protective housing with security door



with swivel bracket for panels



bumper - shut off bar



safety mat



maintenance unit

Other models / dimensions / loads as well as control elements on request. The appearance of the device may deviate from the plotted models.

Release 03/2016

www.bloksma.de

info@bloksma.de

Tel.: +49 7181 98556-0



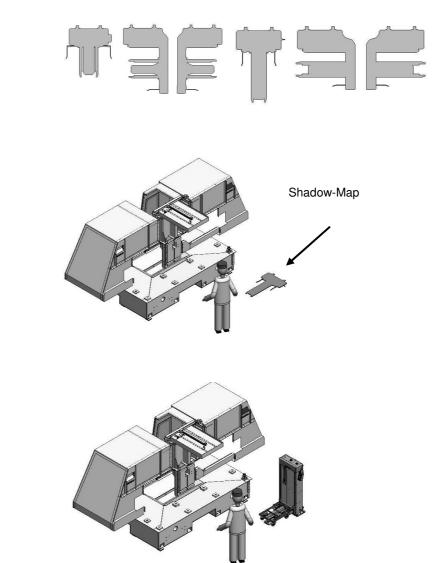
SHADOW-MAP (6 PIECES)

Bloksma helps the optimal design of your workplace from the beginning and thus ensures the right choice of reciprocator.

Shadow-Map Set 6 pieces 201936

Bloksma supports your planning process from the beginning.

With our 6-piece set of shadow maps, you can easily plan and control the footprint or the setup of our lifting equipment in your production.



Order your 6 piece shadow map set and you have the best decision support.

Put the shadow map on the you provided in the workplace. Roll. Your trolleys to the future support point They recognize quickly whether the tender of trolley goes smoothly and whether the worker can act the parts with little effort. Try alternatives. Check the location of the operating element and the power supply.

Check the installation site, let your employees in decisions and order your desired device in Bloksma.